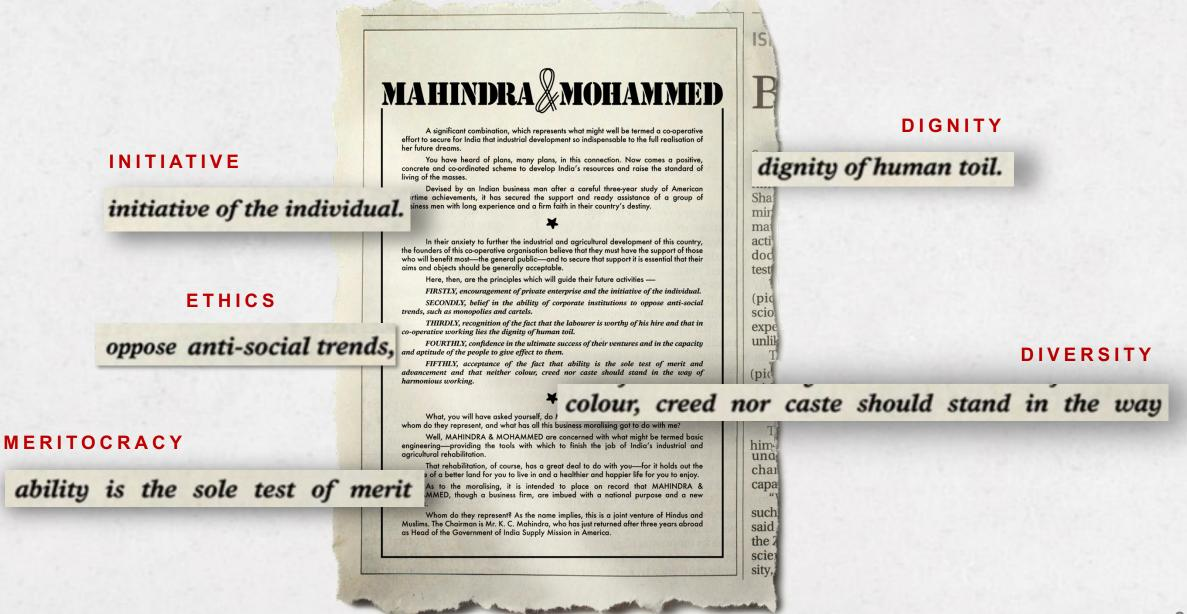
# Mahindra & Mahindra Limited INVESTOR PRESENTATION JUNE 2022



W. III - III - III

Y and and Ranking Ranking In

## **OUR DNA**



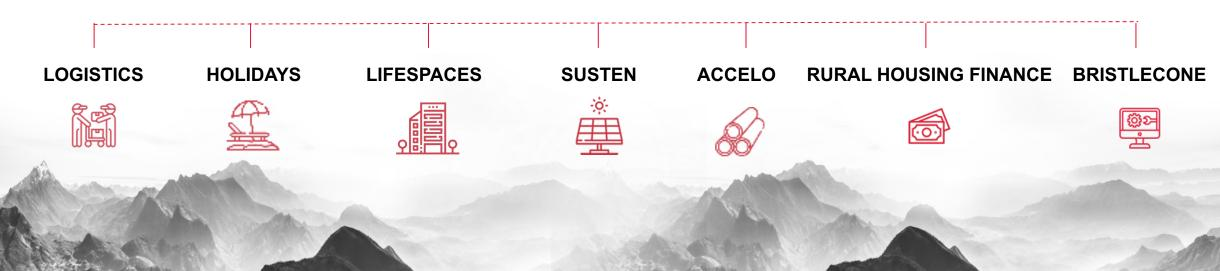
Our purpose is to drive **positive change** in lives of our stakeholders & communities across the world - to enable them to



CORE BUSINESSES



#### **GROWTH GEMS**



## HISTORY OF VALUE CREATION

#### **Best performing stock in NIFTY from 2002-18**



## HISTORY OF VALUE CREATION

#### **Concerns around Capital Allocation**

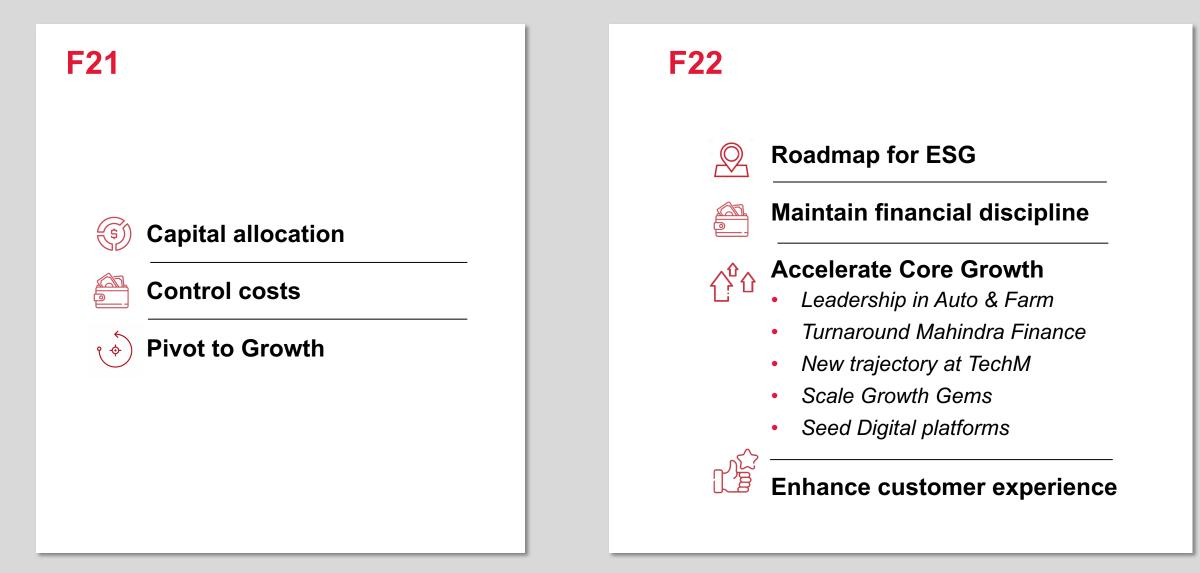


## HISTORY OF VALUE CREATION

#### Capital Allocation actions ... maintaining strong fiscal discipline

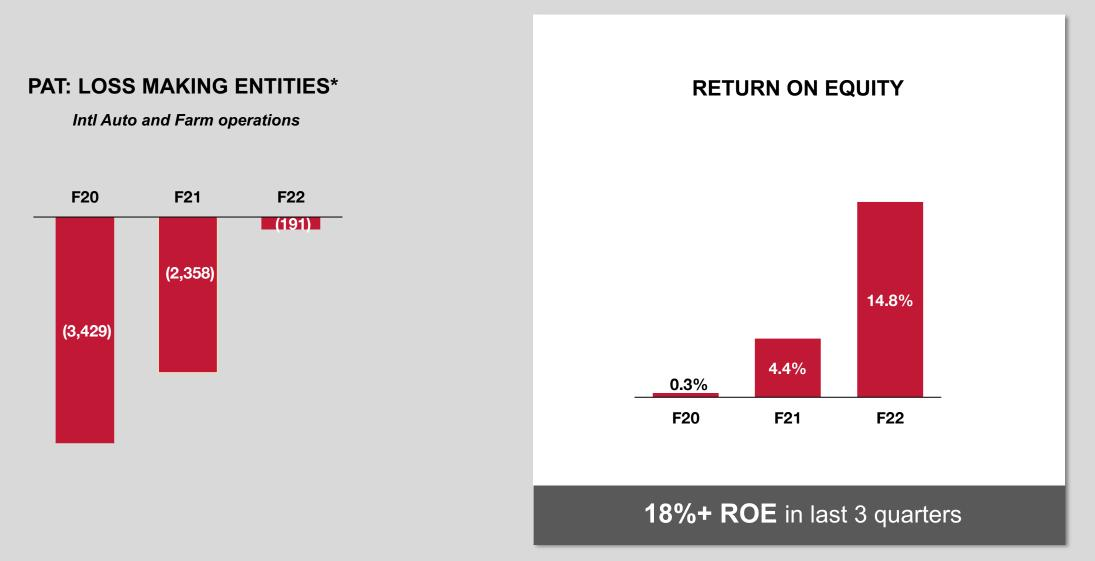


## **RE-IGNITED VALUE CREATION : WHAT WE SAID**



### PATH TO 18% ROE

Rs Cr



### LEADERSHIP IN AUTO & FARM





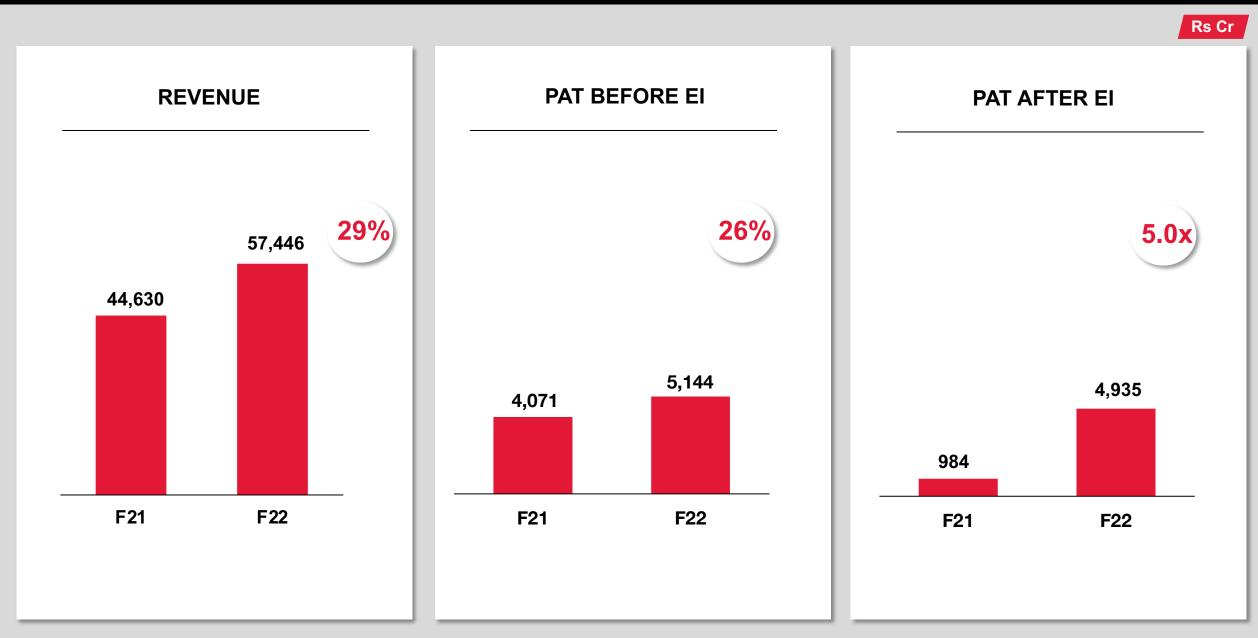
#### AUTO

- Market leader in SUV revenue MS for Q4 F22 17.8%
- 4 SUV blockbuster launches 170K+ open bookings
- Market leader in Electric 3W @ 73%+
- Continuing to lead LCV <3.5T segment @ 42.7%</li>

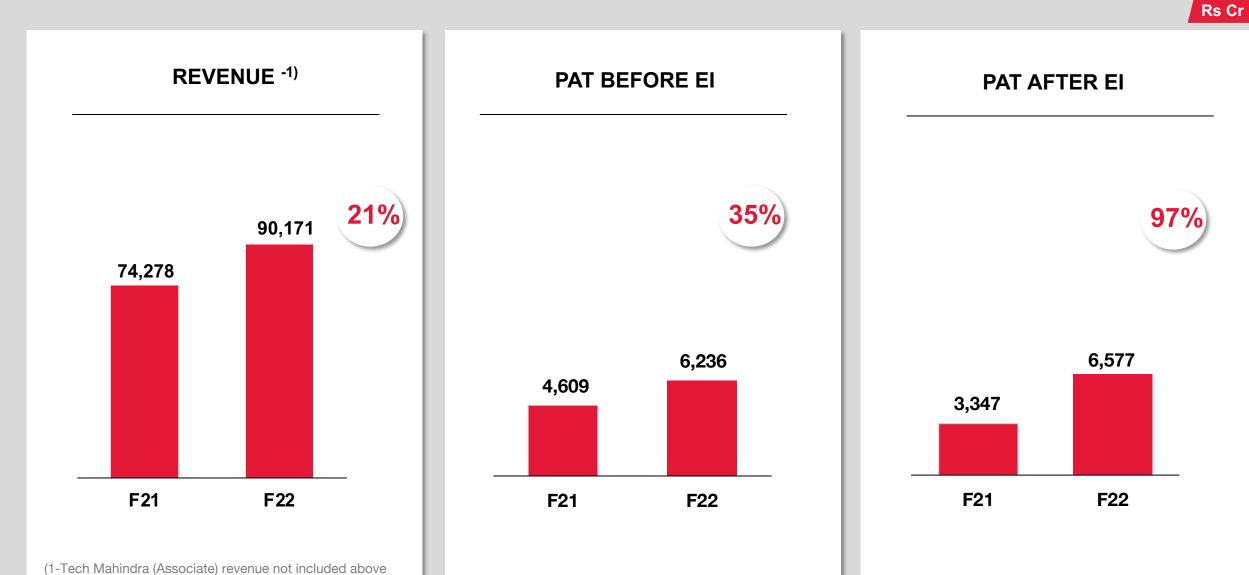
#### FARM

- World's largest Tractor brand by Volume
- F22 market share at 40%+, 180 bps gain
- Launch of Yuvo Tech+, CODE
- Farm Machinery: Focus growth segment

## F22 STANDALONE

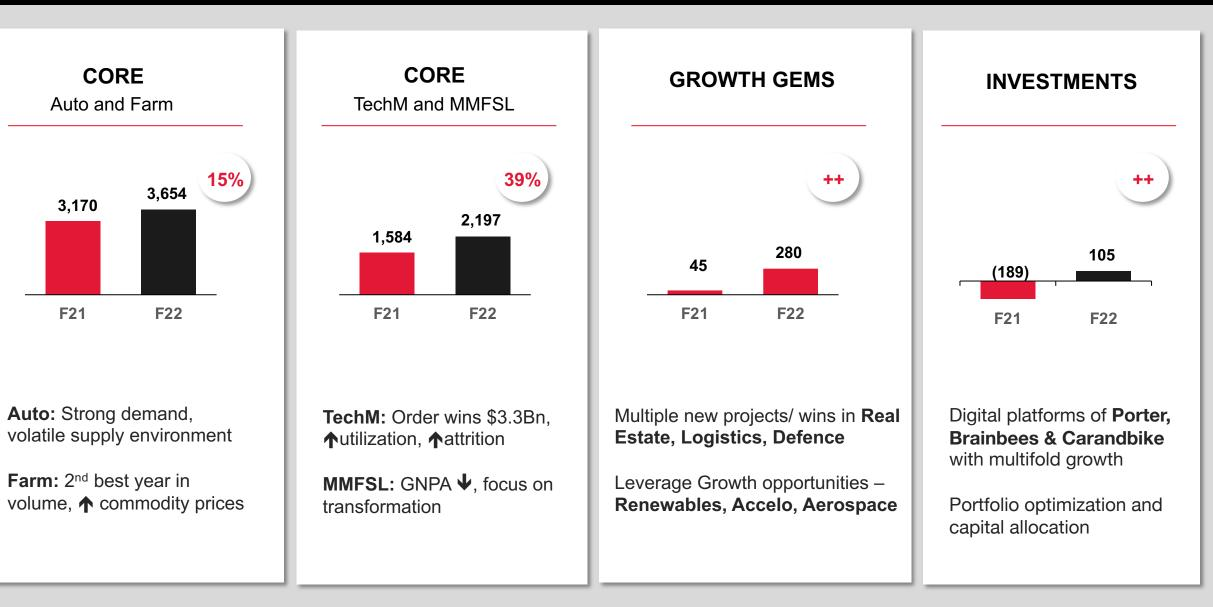


## F22 CONSOLIDATED



Excludes Ssangyong due to discontinued operations

## F22 PAT BEFORE EI



## **STATEGIC** IMPERATIVES

# Lead ESG Globally

Outperform Financially

**FutuR***ise* 

## SUSTAINABILITY ACTIONS PLANET POSITIVE BY 2040

#### **GREENING OURSELVES**

- EP 74% Improvement
- RE achieved 45%
- Scope 1&2- ↓ 20% F19-21

#### **DECARBONISING OUR INDUSTRIES**

- Auto recycling
- Auto path to Net Zero Scope 3
- Residential "Net Zero Carbon" community

#### **REJUVENATING NATURE**

- Afforestation 20Mn trees planted
- Watershed management
- Regenerative Agriculture

## PATH TO VALUE CREATION

### PATH TO ROE

Ahead of committed schedule

Turnaround of Intl farm subsidiaries

Capital allocation discipline

Cost controls

### **CORE GROWTH**



Leverage successes EV leadership: 3W, 4W



Global scale Farm machinery



Transformation



### VALUE CREATION

Growth Gems \$1 Bn valuation

**Digital platforms** 

Monetize investments

Partnerships

Target: 18% ROE


## Target: 15-20% EPS Growth


## FUTURISE





















Re-igniting Value Creation **Strong Financial Performance** in a tough environment

Sharp focus on Accelerating Growth... with financial discipline



17

# **THANK YOU**

## F22 CASH FLOW

#### **STANDALONE FINANCIALS**

Rs Cr

	Auto and Farm	Group companies	Total
Opening Balance	4,297		10,949
+ Inflow	7,483	1,998	9,480
- Capex	(3,186)		(3,186)
- Capital deployed	(1,234)	(661)	(1,895)
F22 Net cashflow (incl. invt)	3,062	1,337	4,399
- Subs. Debt repaid			(364)
- M&M Debt repayment			(1,796)
- Dividend payout			(1,089)
Closing Balance			12,099

## CASH DEPLOYMENT (F22-F24)

	Base Invt.	Change	Total	Comments
Auto capex (incl EV)	9,000	+2,900	11,900	Capacity (XUV 700 & others) 1,900 Cr
Farm capex	3,000	+400	3,400	Capacity addition
Auto & Farm Investments*	1,500	-	1,500	Turnaround on track
Group Cos. Investments	3,500	(800)	2,700	Self funded growth
Monetization & Partnerships	-	(2,500)	(2,500)	Value creation
Total	17,000	-	17,000	

**SAFE HARBOR STATEMENT:** "Certain statements with regard to our future growth prospects are forward-looking statements, which involve a number of risks and uncertainties that could cause actual results to differ materially from those in such forward-looking statements."

Does not include any investments for inorganic growth

\* International operations of Auto and Farm excluding Ssangyong

## Reboot 2020-21: Capital allocation

### **Tighter Capital Allocation Norms**

Loss-making businesses/entities to be closely scrutinized & put under 3 categories, viz. A, B and C

